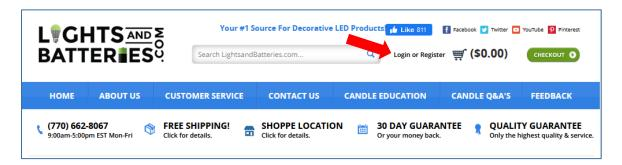
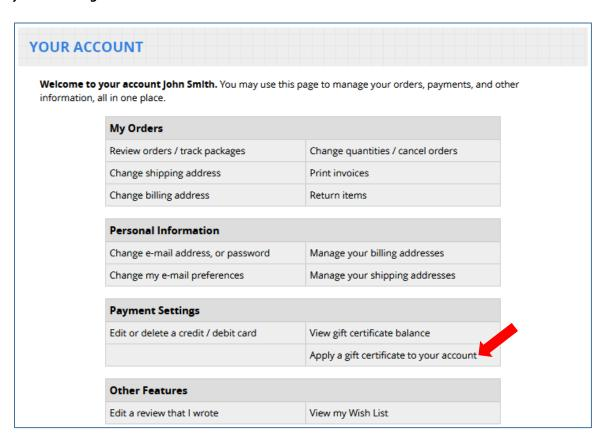
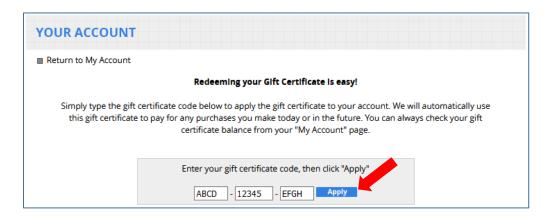
To redeem a gift certificate, you must have an account with <u>LightsandBatteries.com</u>. If you already have an account, simply log in to apply your gift certificate to your account, or create an account by clicking on "*Register*" and following the on-screen prompts.



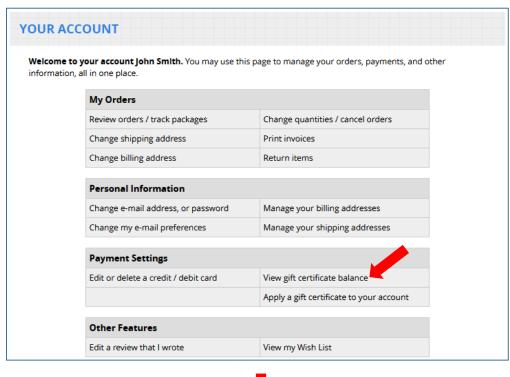
Once an account is created, and you are logged in, click "Apply a gift certificate to your account" under "Payment Settings".



You will then enter the 13-digit gift certificate code and click "*Apply*". The gift certificate will then be applied to your account.



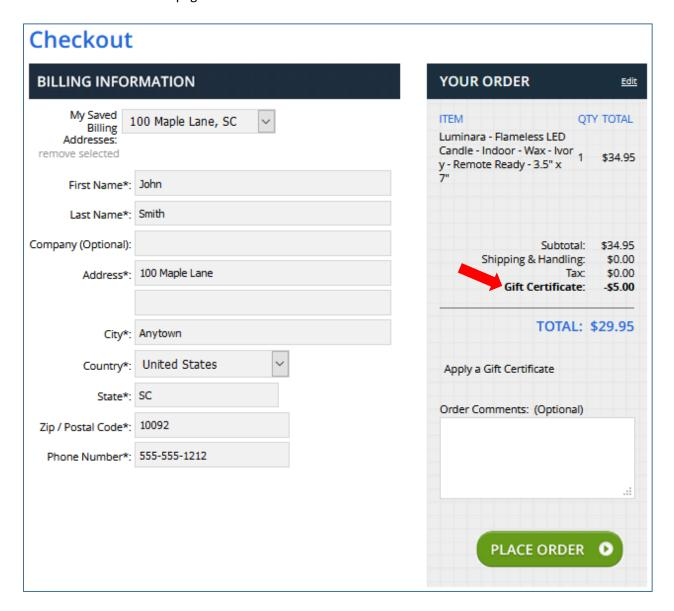
Your gift certificate balance can be viewed by clicking on "View gift certificate balance".







After a gift certificate is applied to your account, it is automatically applied to your purchases until your gift certificate balance runs out. The gift certificate balance that is being credited to your purchase will be listed on the checkout page.



If you are checking out and haven't already applied a gift certificate to your account, you can do this during the checkout process by clicking on "*Apply a Gift Certificate*" and entering the 13-digit code and hitting "*Apply*". Now, sit back and enjoy your gift!

